Computer Organization and Architecture

THIRD EDITION

Linda Null Julia Lobur

Chapter 12

Network
Organization and
Architecture

Background image © Andrejs Pidjass/ShutterStock, Inc. © 2012 Jones & Bartlett Learning, LLC www.jblearning.com





- Become familiar with the fundamentals of network architectures.
- Be able to describe the ISO/OSI reference model and the TCP/IP standard.





- Computer network an interconnection of computers and computing equipment using either wires or radio waves over small or large geographic areas.
- The network is a crucial component of today's computing systems.





- Resource sharing across networks has taken the form of multi-tier architectures having numerous disparate servers, sometimes far removed from the users of the system.
- If you think of a computing system as collection of workstations and servers, then surely the network is the system bus of this configuration.

12.2 Early Business Computer Networks



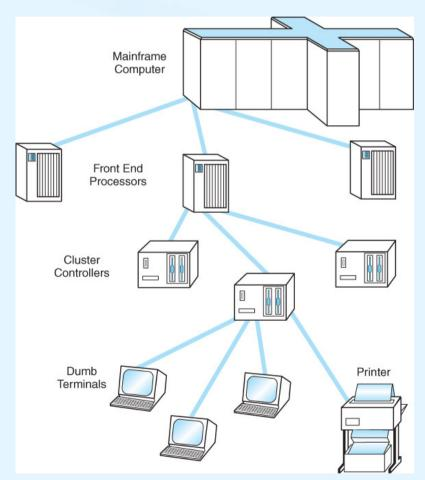
- The first computer networks consisted of a mainframe host that was connected to one or more front end processors. Predominant form in the 1960s and 1970s.
- Front end processors received input over dedicated lines from remote communications controllers connected to several dumb terminals.
- The protocols employed by this configuration were proprietary to each vendor's system.
- One of these, IBM's SNA (created in 1974) became the model for an international communications standard, the ISO/OSI Reference Model.

12.2 Early Business Computer Networks



Hierarchical, polled network

The front end processors poll each of the cluster controllers, which in turn poll their attached terminals



12.3 Early Academic and Scientific Networks

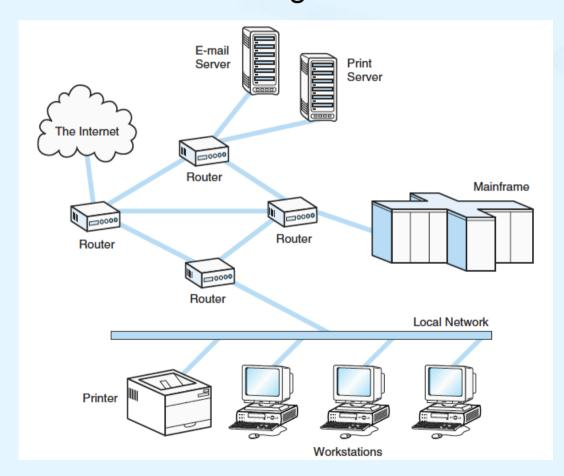


- In the 1960s, the Advanced Research Projects Agency funded research under the auspices of the U.S.
 Department of Defense.
- Computers at that time were few and costly. In 1968, the Defense Department funded an interconnecting network to make the most of these precious resources. The network, DARPANet, had sufficient redundancy to withstand the loss of a good portion of the network.
- DARPANet was the world's first operational packet switching network, and the first to implement TCP/IP.
- DARPANet later turned over to the public domain, and eventually evolved to become today's Internet.

12.3 Early Academic and Scientific Networks



A modern internetwork configuration

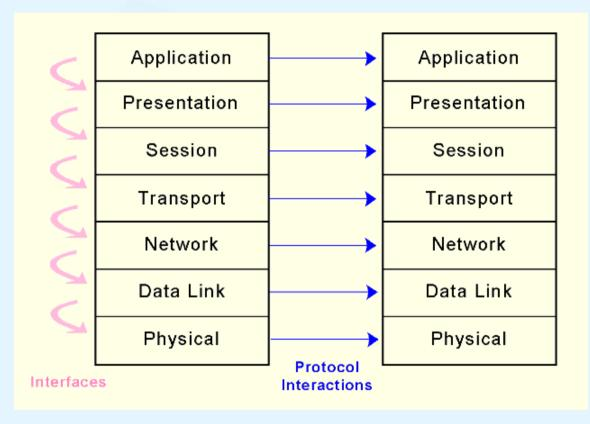




- To address the growing tangle of incompatible proprietary network protocols (also details were sometimes kept secret), in 1984 the ISO formed a committee to devise a unified protocol standard.
- The result of this effort is the ISO *Open Systems Interconnect Reference Model* (ISO/OSI RM).
- The ISO's work is called a reference model because virtually no commercial system uses all of the features precisely as specified in the model.
- The ISO/OSI model does, however, lend itself to understanding the concept of a unified communications architecture.

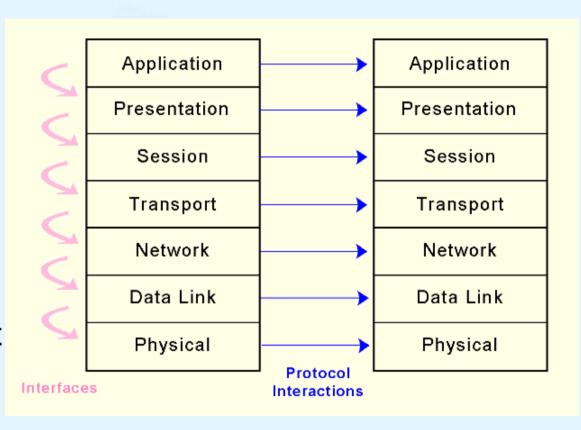


The OSI RM contains seven protocol layers, starting with physical media interconnections at Layer 1, through applications at Layer 7.





- The OSI model defines only the functions of each of the seven layers and the interfaces between them.
- Implementation details are not part of the model.

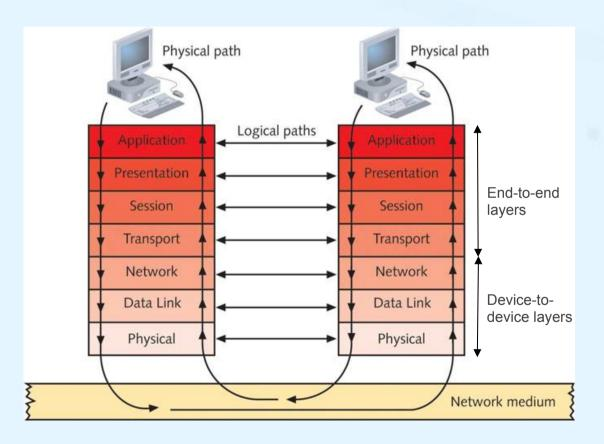




- The OSI model reduces complexity by breaking network communication into smaller simpler parts (layers).
- Each layer performs a subset of the required communication functions.
- Each layer relies on the next lower layer to perform more primitive functions.
- Each layer provides services to the next higher layer. No layer skipping is allowed.
- Changes in one layer should not require changes in other layers.



Flow of data through the OSI model



These layers only exist in the host processors at the ends of the connection.

These layers exist at the ends of the connection and also in the intermediate nodes that make up the path.



- The Physical layer receives a stream of bits from the Data Link layer above it, encodes them and places them on the communications medium.
- The Physical layer conveys transmission frames, called *Physical Protocol Data Units*, or *Physical PDUs*. Each physical PDU carries an address and has delimiter signal patterns that surround the *payload*, or contents, of the PDU.

Application
Presentation
Session
Transport
Network
Data Link
Physical



- The Data Link layer is responsible for taking the data and transforming it into a frame with header. It negotiates frame sizes and the speed at which they are sent with the Data Link layer at the other end.
 - The timing of frame transmission is called *flow control*.
- Data Link layers at both ends acknowledge packets as they are exchanged. The sender retransmits the packet if no acknowledgement is received within a given time interval.

Application Presentation Session **Transport** Network Data Link Physical



- At the originating computers, the Network layer adds addressing information to the Transport layer PDUs.
- The Network layer establishes the route and ensures that the PDU size is compatible with all of the equipment between the source and the destination.
- Its most important job is in moving PDUs across intermediate nodes.

Application
Presentation
Session
Transport
Network
Data Link
Physical



- The OSI Transport layer provides end-to-end acknowledgement and error correction through its handshaking with the Transport layer at the other end of the conversation.
 - The Transport layer is the lowest layer of the OSI model at which there is any awareness of the network or its protocols.
- Transport layer assures the Session layer that there are no networkinduced errors in the PDU.

Application Presentation Session Transport Network Data Link Physical



- The Session layer is responsible for establishing sessions between users. It arbitrates the dialogue between two communicating nodes, opening and closing that dialogue as necessary.
- It controls the direction and mode (half-duplex or full-duplex).
- It also supplies recovery *checkpoints* during file transfers.
- Checkpoints are issued each time a block of data is acknowledged as being received in good condition.

Application Presentation Session **Transport** Network Data Link Physical



- The Presentation layer provides high-level data interpretation services for the Application layer above it, such as EBCDIC-to-ASCII translation.
- Presentation layer services are also called into play if we use encryption or certain types of data compression.

Application
Presentation
Session
Transport
Network
Data Link
Physical



- The Application layer supplies meaningful information and services to users at one end of the communication and interfaces with system resources (programs and data files) at the other end of the communication.
- HTTP and FTP are examples of protocols at this layer.

Application
Presentation
Session
Transport
Network
Data Link
Physical



- Common network applications include web browsing, e-mail, file transfers, and remote logins.
- All that applications need to do is to send messages to the Presentation layer, and the lower layers take care of the hard part.

Application
Presentation
Session
Transport
Network
Data Link
Physical



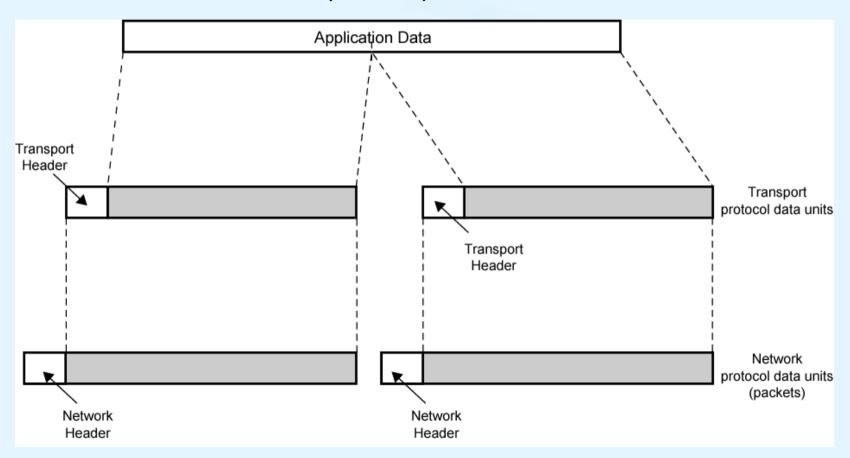
A way to remember the seven layers:

All People Seem To Need
Data Processing

Application
Presentation
Session
Transport
Network
Data Link
Physical



Protocol data units (PDUs)





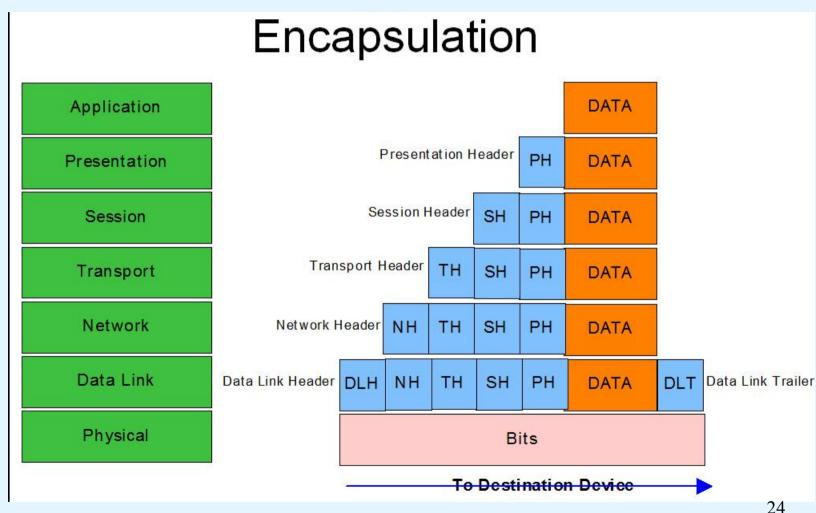
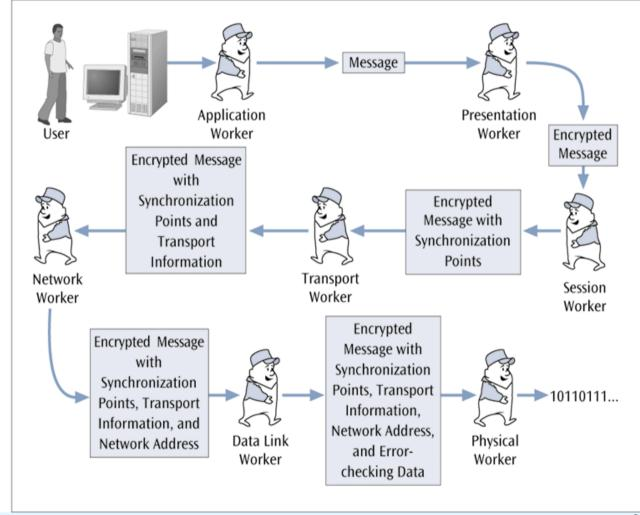




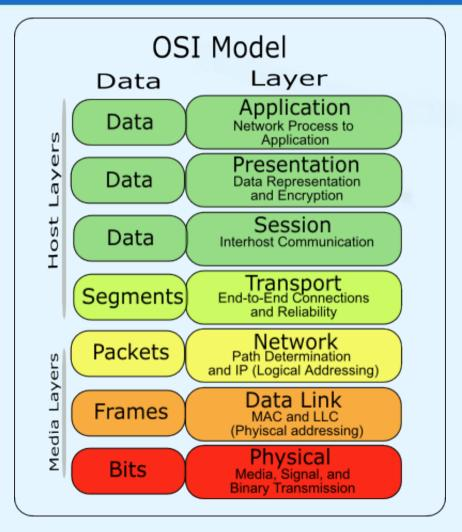
Figure 1-13
Network workers
perform their job
duties at each layer
in the model





	3	OSI MODEL	
7		Application Layer Type of communication: E-mail, file transfer, client/server.	
6	•	Presentation Layer Encryption, data conversion: ASCII to EBCDIC, BCD to binary, etc.	UPPER LAYERS
5		Starts, stops session. Maintains order.	UPPERI
4		Transport Layer Ensures delivery of entire file or message.	
3	7	Routes data to different LANs and WANs based on network address.	RS
2		Data Link (MAC) Layer Transmits packets from node to node based on station address.	OWER LAYERS
1		Physical Layer Electrical signals and cabling.	LOW





MAC: Media Access Control LLC: Logical Link Control

The LLC sublayer acts as an interface between the MAC sublayer and the Network layer.



 TCP/IP is the de facto global data communications standard.

- It has a lean 3-layer protocol stack that can be mapped to five of the seven in the OSI model.
- TCP/IP can be used with any type of network, even different types of networks within a single session.

Application	ETD LITTE
Presentation	FTP, HTTP, Telnet, SMTP, etc.
Session	
Transport	TCP
Network	IP
Data Link	
Physical	
	'

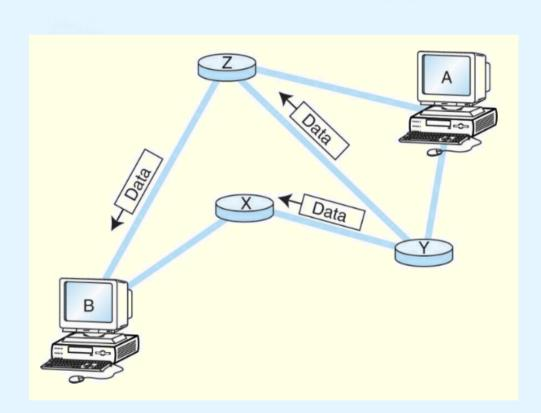


- The IP Layer of the TCP/IP protocol stack provides essentially the same services as the Network layer of the OSI Reference Model.
- It divides TCP packets into protocol data units called datagrams, and then attaches routing information.

FTP, HTTP, Telnet, SMTP, etc. TCP

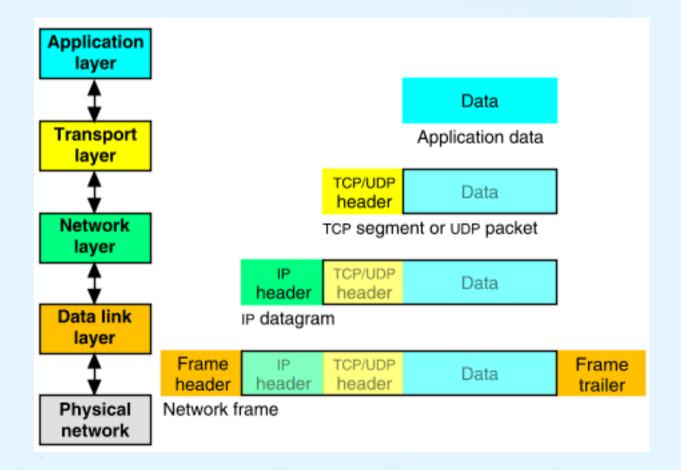


- The concept of the datagram was fundamental to the robustness of ARPAnet, and now, the Internet.
- Datagrams can take any route available to them without human intervention.





 Encapsulation/decapsulation of application data within the network stack.



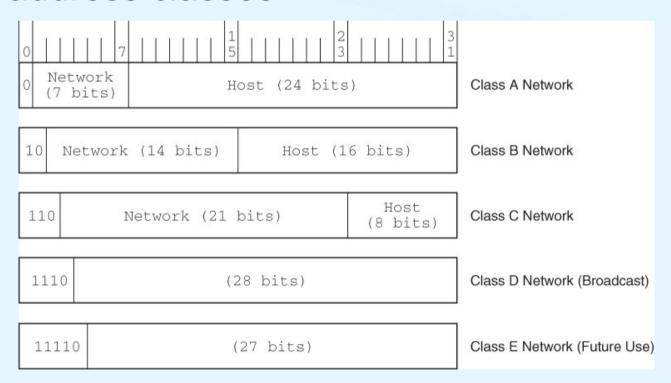


• IP datagram (IPv4)

Bit number: 0			16				31
	Version	IHL	Differentiated Services	Total length			
	Identification		Flags	Fragment offset			
IP .	Time	to Live	Protocol	Header checksum			
header	Source IP address						
	Destination IP address						
	Options					Padding	
Data (TCP { segment) Data							



IP address classes



IP addresses are written in dotted decimal notation: 130.225.220.8 (akira.ruc.dk), 192.168.1.x, x between 1 and 254 (private IP addresses).



- The current version of IP, IPv4, was never designed to serve millions of network components scattered across the globe.
- Its limitations include 32-bit addresses, a packet length limited to 65,635 bytes, and that all security measures are optional.
- Furthermore, network addresses have been assigned with little planning which has resulted in slow and cumbersome routing hardware and software.
- We will see later how these problems have been addressed by IPv6.



- Transmission Control Protocol (TCP) is the consumer of IP services.
- It engages in a conversation -a connection -- with the TCP process running on the remote system.
- A TCP connection is analogous to a telephone conversation, with its own protocol "etiquette".

FTP, HTTP, Telnet, SMTP, etc. TCP



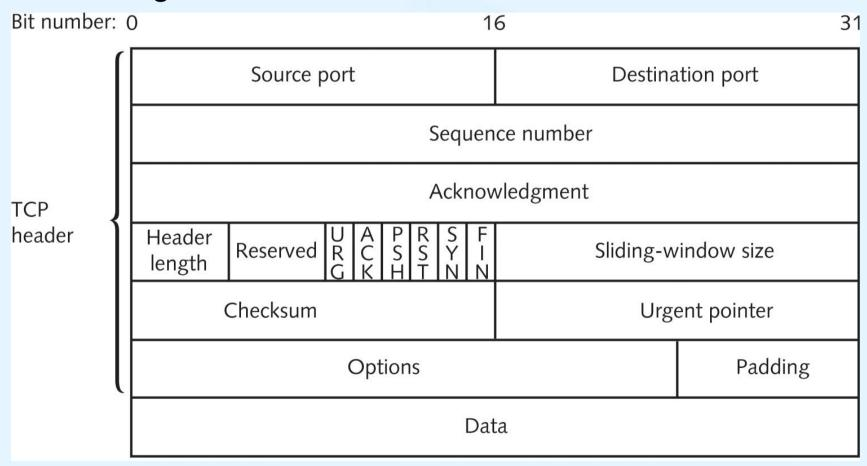
- As part of initiating a connection, TCP also opens a service access point (SAP) in the application running above it.
- In TCP, this SAP is a numerical value called a port.
- The combination of the port number, the host ID, and the protocol designation becomes a socket, which is logically equivalent to a file name (or handle) to the application running above TCP.
- Port numbers 0 through 1023 are called "well-known" port numbers because they are reserved for particular TCP applications.



- TCP makes sure that the stream of data it provides to the application is complete, in its proper sequence and that no data is duplicated.
- TCP also makes sure that its segments aren't sent so fast that they overwhelm intermediate nodes or the receiver.
- A TCP segment requires at least 20 bytes for its header. The data payload is optional.
- A segment can be at most 65,656 bytes long, including the header, so that the entire segment fits into an IP payload.



TCP segment



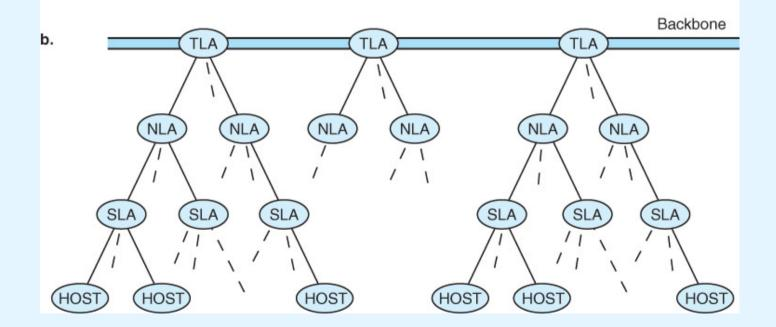


- In 1994, the Internet Engineering Task Force began work on what is now IP Version 6.
- The IETF's primary motivation in designing a successor to IPv4 was, of course, to extend IP's address space beyond its current 32-bit limit to 128 bits for both the source and destination host addresses.
 - This is a seemingly inexhaustible address space, giving 2^{128} possible host addresses.
- The IETF also devised the Aggregatable Global Unicast Address Format to manage this huge address space.



- a. Aggregatable Global Unicast Format
- b. Aggregatable Global Unicast Hierarchy

a.	3 Bits 13 Bits		8 Bits	24 Bits	16 Bits	64 Bits
	Prefix 001	Top-Level Aggregation ID	Reserved	Next-Level Aggregation ID	Site-Level Aggregation ID	Interface ID







- The ISO/OSI RM describes a theoretical network architecture.
- TCP/IP using IPv4 is the protocol supported by the Internet. IPv6 has been defined and implemented by numerous vendors, but its adoption is incomplete.

End of Chapter 12